# THE MISSISSIPPI BAR

# 2012 ECONOMIC SURVEY September 2012

### **Table of Contents**

Introduction	1
General member responses2	3
What is your type of employment?	4
What is the status of your practice/employment?	4
Are you in private practice	4
What is the structure of your firm?	5
What is the size of your firm?	
How long have you been a licensed attorney?	
How many years have you been in private practice?	
2012 / 2010 Comparative:	
Annual compensation – Legal Secretary	7
Experience	
By sole practitioner	
By 2-3 attorneys	
By 4-5 attorneys	
By 6-10 attorneys	9
By 11-19 attorneys	
By 20+ attorneys	9
Annual compensation – Legal Assistants	. 10
Experience	. 10
By sole practitioner	
By 2-3 attorneys	.11
By 4-5 attorneys	.11
By 6-10 attorneys	
By 11-19 attorneys	
By 20+ attorneys	.12
Annual compensation – Associates	. 13
Experience	13
By 2-3 attorneys	
By 4-5 attorneys	.14
By 6-10 attorneys	
By 11-19 attorneys	
By 20+ attorneys	. 15
What is the method of compensation for associates in your firm?	15
Personal annual income from practicing law by firm size in 2011	
Personal annual income comparative of 2011 / 2009 by firm size	16
Percentage of 2011 gross fees by area of practice	17
When you charge on an hourly basis, what is your standard hourly rate	
On average, how many billable hours do you have per year comparative 2011/2010	
What types of advertising/marketing do you or your firm use	20

### **Table of Contents**

(Continued)

Thoughts of your legal profession	21
Thoughts of professionalism among lawyers	21
Do you get any personal satisfaction from the practice of law	22
In an average month, how many hours do you spend on civic/community work	23
Thoughts on the economic circumstances of practicing law	23
With regards to your own activities, the quantity of work is	24
How many work days in 2011 did you take for vacation time	24
The percentage of fees that were uncollectable comparative in 2011/2010	25
How often do you bill clients?	26
The factors determining fees	27
What percentage of your gross income is spent on non-salaried overhead	28
What percentage of your gross income is spent on professional salaries	28
Metro Area Comparatives: (Hinds, Madison & Rankin)	
2012 Associate annual compensation by experience	29
2012 Legal Secretary annual compensation by experience	29
2012 Legal Assistant annual compensation by experience	
2011 Personal annual income by size of firm	30
2011 Percentage of gross fees by area of practice	31
Average of billable hours by size of firm	32

#### **INTRODUCTION**

The 2012 Mississippi Bar Economic Survey was administered electronically in July, 2012. The survey was made available to all Bar members through a link emailed to them.

The questions for the survey were suggested by the Mississippi Bar. All technology questions included in previous surveys were eliminated. The accounting firm of Grantham Poole was responsible for the administration and tabulation of the survey and its results.

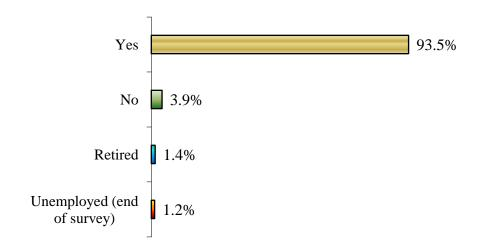
A total of 676 members responded and completed the survey. Of the responses received, the largest percentages were from Hinds county (24.9%), Madison county (10.4%) and Harrison county (7.4%) and out-of-state (15%). Over a third of the responders had practiced 26 years or more, the survey does represent all levels of experience with answers being spread fairly equally amount the age groups. Other general characteristics noted in the results included the following:

- 73.3% of the respondents were male; 26.7% were female
- 91.1% of the respondents were Caucasian
- 94.1% of the respondents work full-time in the practice of law
- 54.7% graduated from the University of Mississippi School of Law; 26.3% graduated from the Mississippi College School of Law; 19.1% received their law degrees from other institutions

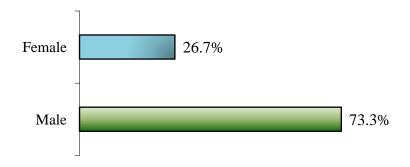
The charts that follow illustrate the answers to questions relating to firm structure and size, income and salaries, hourly rates and billable hours, marketing and personal satisfaction with the profession.

Thank you for your participation.

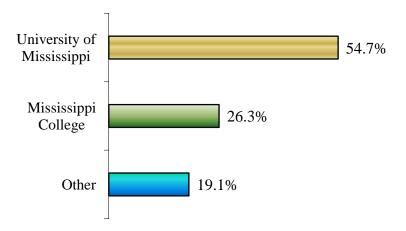
### Are You Currently An Active Practicing Member Of The Bar?



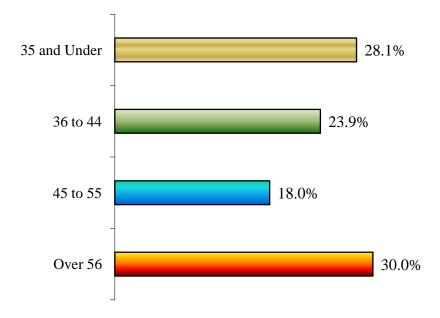
### **Respondents Gender**



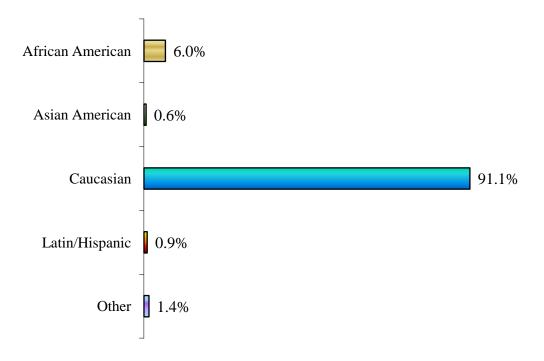
### Where did you receive your legal education/training?



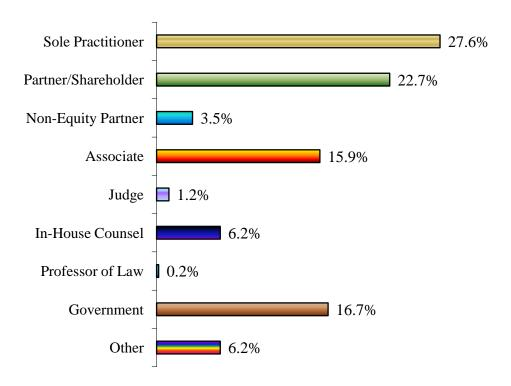
### **Bar Member Respondents Age Group**



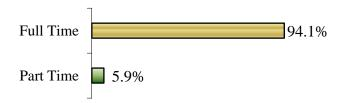
Racial / Ethnic Background of Respondents



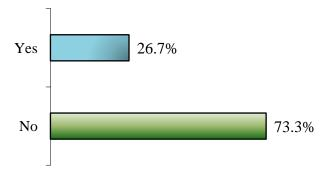
### What Is Your Type Of Employment?



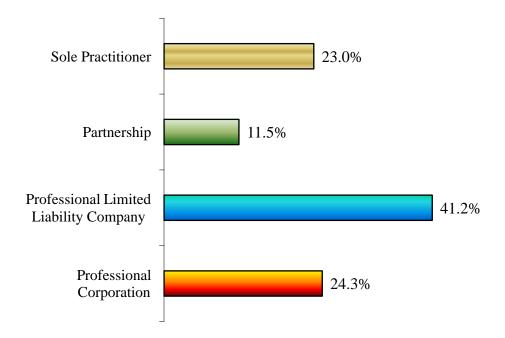
### What Is The Status Of Your Practice /Employment?



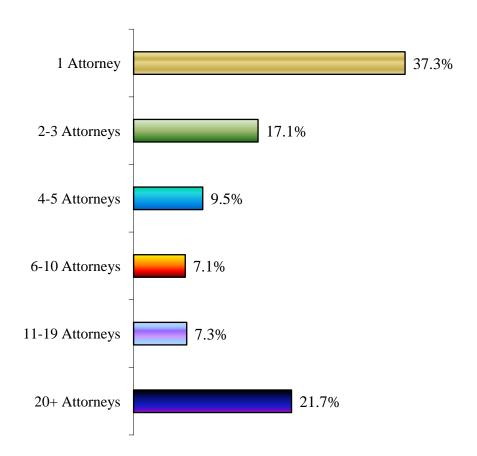
### **Are You In Private Practice?**



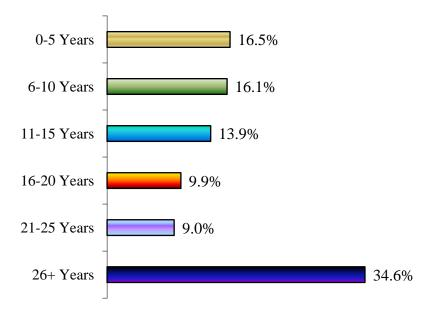
### What Is The Structure Of Your Firm?



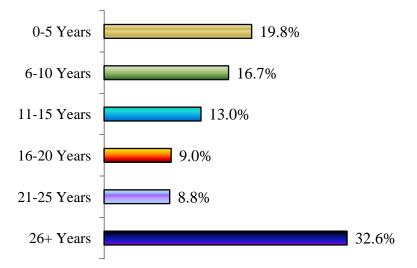
What Is The Size Of Your Firm?



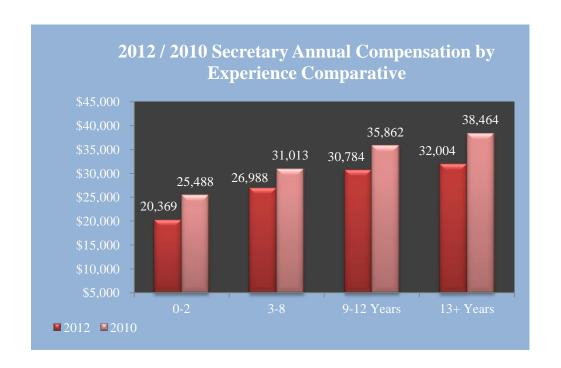
### How Long Have You Been A Licensed Attorney?



### **How Many Years Have You Been In Private Practice?**



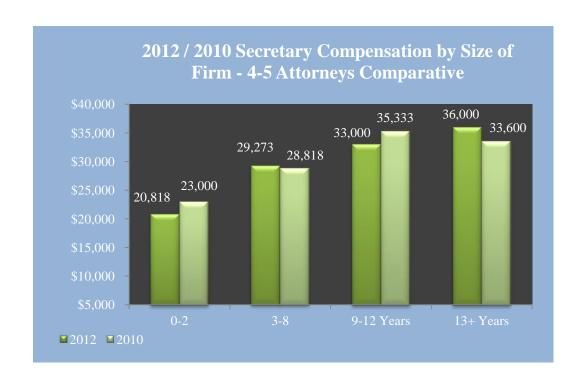
### COMPENSATION FOR LEGAL SECRETARIES IN 2012 BY YEARS OF EXPERIENCE



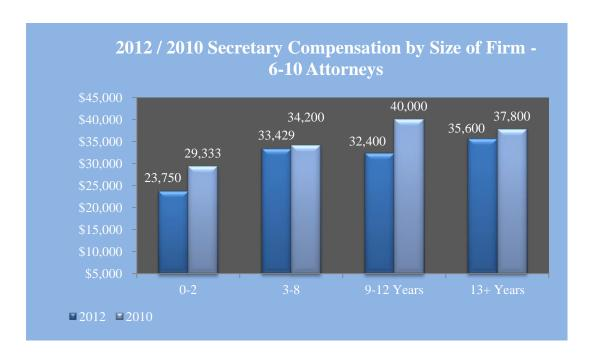


### COMPENSATION FOR LEGAL SECRETARIES IN 2012 BY YEARS OF EXPERIENCE - (Continued)





### COMPENSATION FOR LEGAL SECRETARIES IN 2012 BY YEARS OF EXPERIENCE - (Continued)

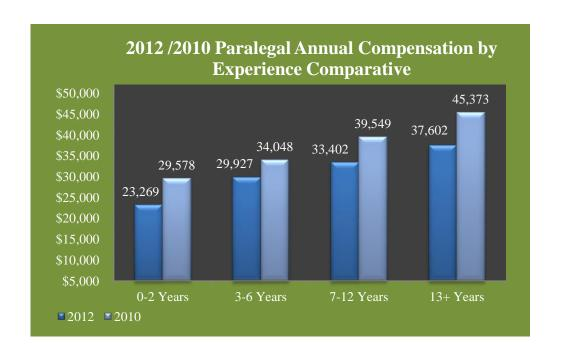




Secretary Compensation by Size of Firm 20+ Attorneys

NONE REPORTED

### COMPENSATION FOR LEGAL ASSISTANTS IN 2012 BY YEARS OF EXPERIENCE





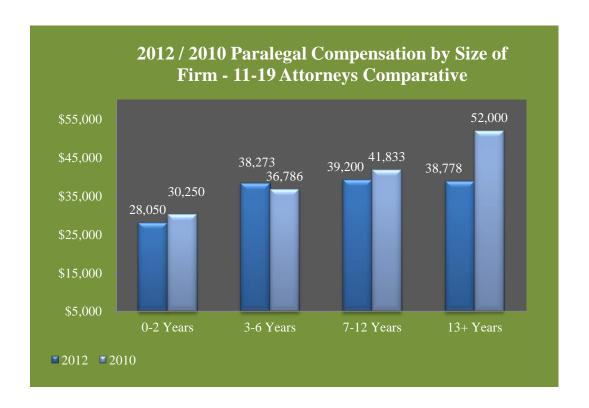
### COMPENSATION FOR LEGAL ASSISTANTS IN 2012 BY YEARS OF EXPERIENCE - (Continued)





### COMPENSATION FOR LEGAL ASSISTANTS IN 2012 BY YEARS OF EXPERIENCE - (Continued)

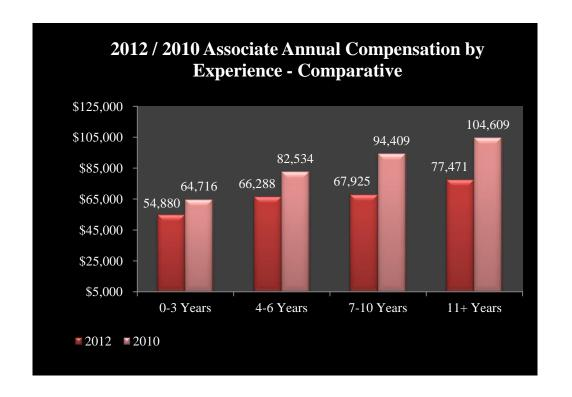


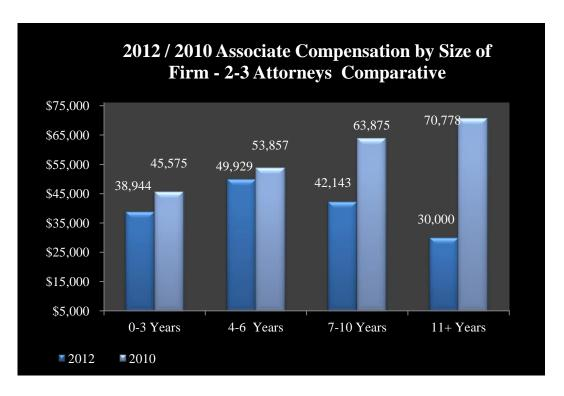


Paralegal Compensation by Size of Firm 20+ Attorneys

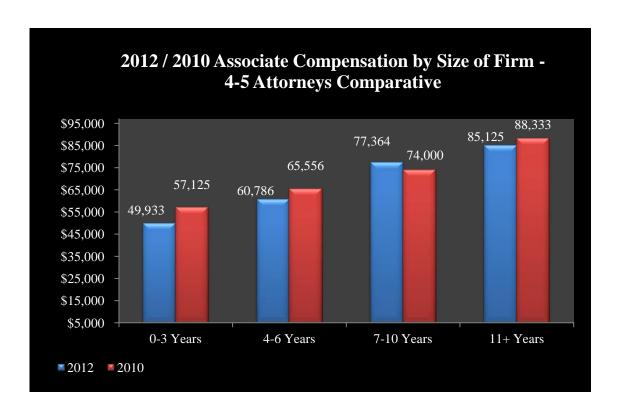
NONE REPORTED

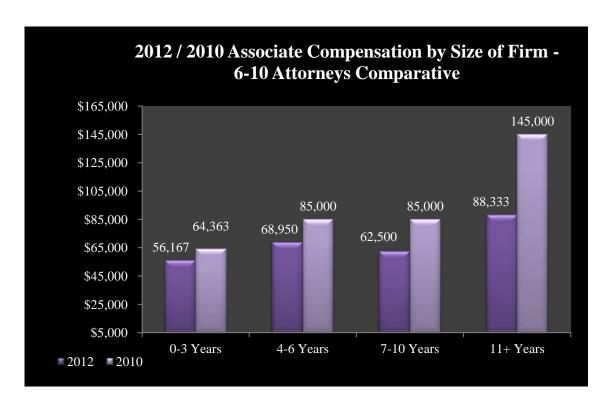
#### BY YEARS OF EXPERIENCE



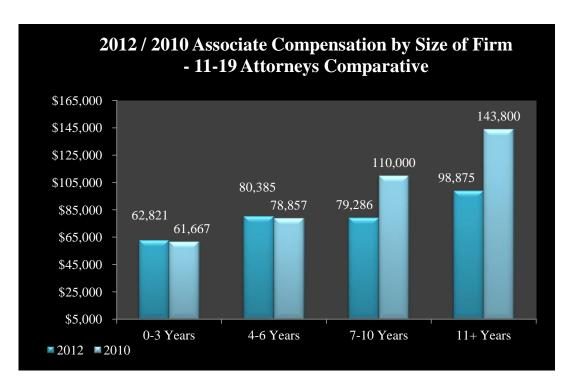


**COMPENSATION FOR ASSOCIATES IN 2012 BY YEARS OF EXPERIENCE - (Continued)** 





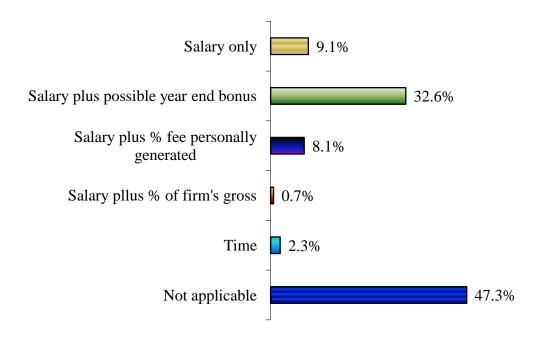
## **COMPENSATION FOR ASSOCIATES IN 2012 BY YEARS OF EXPERIENCE - (Continued)**



Associate Compensation by Size of Firm 20+ Attorneys

NONE REPORTED

## WHAT IS THE METHOD OF COMPENSATION FOR ASSOCIATES IN YOUR FIRM?

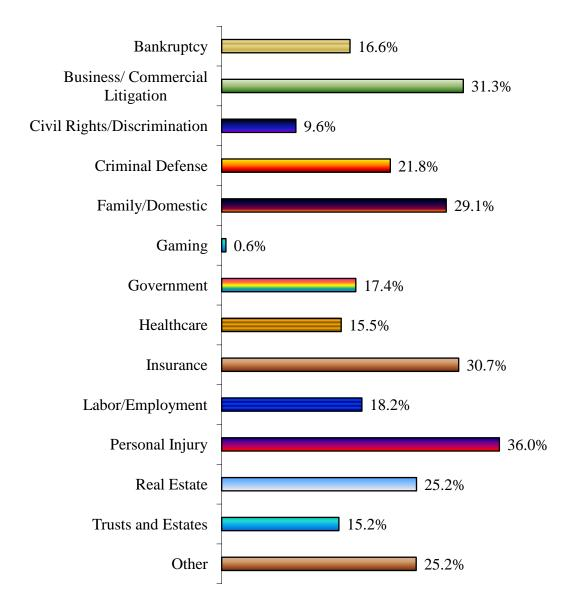


#### PERSONAL ANNUAL INCOME FROM PRACTICING LAW IN 2011

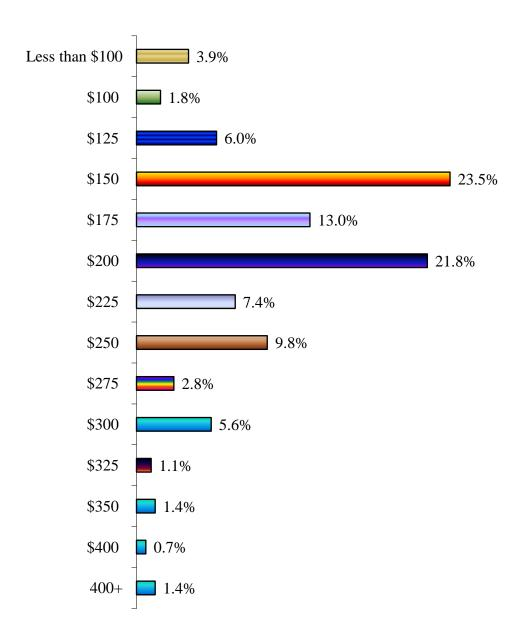




# WHAT IS THE PERCENTAGE OF YOUR 2011 GROSS FEES BY AREA OF PRACTICE?

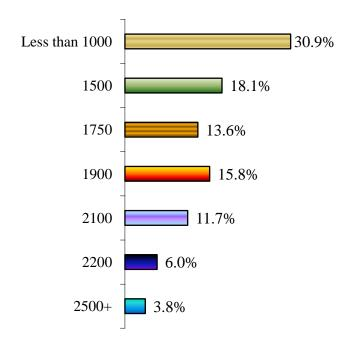


# WHEN YOU CHARGE ON AN HOURLY BASIS, WHAT IS YOUR STANDARD HOURLY RATE?

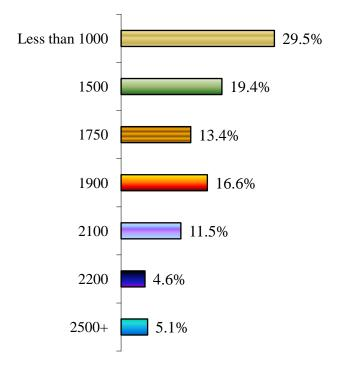


# **HOW MANY BILLABLE HOURS DO YOU HAVE PER YEAR?** (On Average)

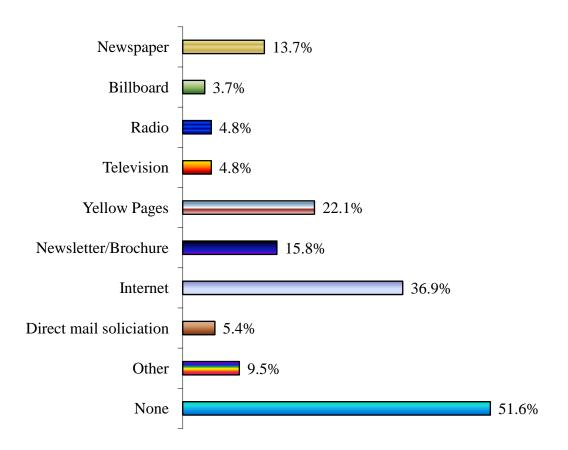
### 



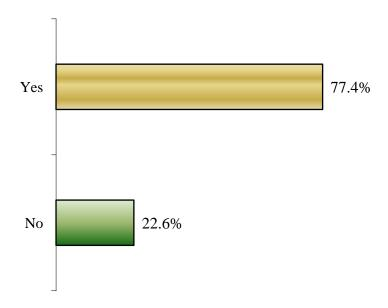
### 



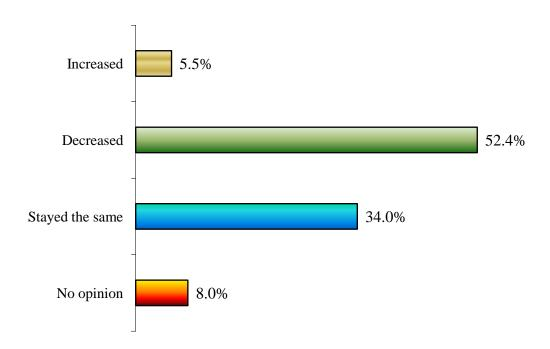
# WHAT TYPES OF ADVERTISING /MARKETING DO YOU OR YOUR FIRM USE?



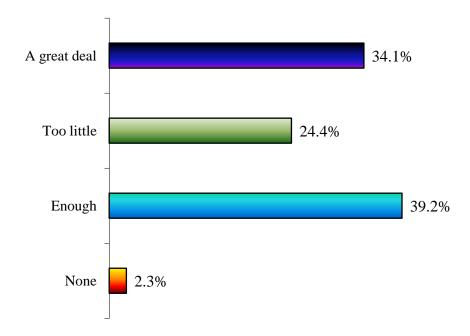
## DO YOU THINK THE LEGAL PROFESSION IN YOUR AREA SUFFERS FROM A NEGATIVE IMAGE IN THE EYES OF THE PUBLIC?



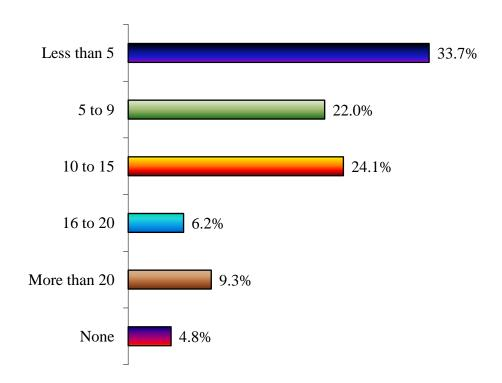
# IN THE PAST FIVE YEARS, DO YOU THINK THAT THE PROFESSIONALISM AMONG LAWYERS HAS......



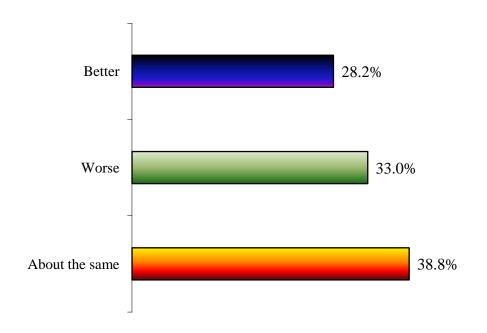
### DO YOU GET ANY PERSONAL SATISFACTION FROM THE PRACTICE OF LAW?



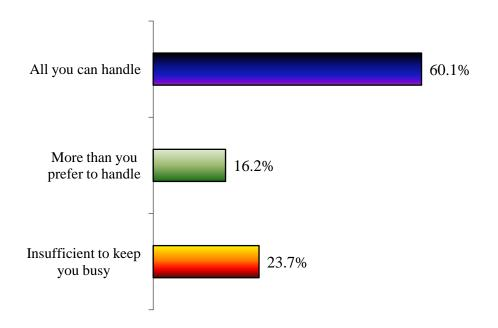
# IN AN AVERAGE MONTH, HOW MANY HOURS DO YOU SPEND ON CIVIC AND COMMUNITY WORK?



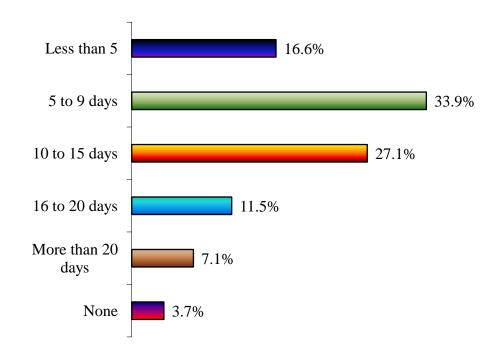
# COMPARED TO LAST YEAR, ON THE WHOLE, ARE THE ECONOMIC CIRCUMSTANCES OF PRACTICING LAW?



### WITH REGARDS TO YOUR OWN ACTIVITIES, THE QUANTITY OF WORK IS:

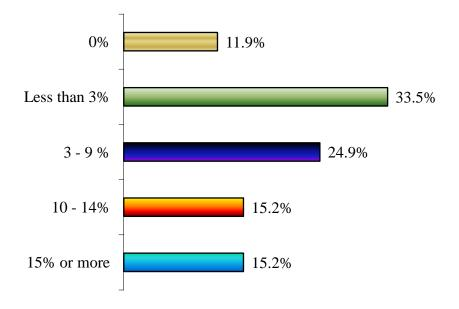


#### HOW MANY WORK DAYS IN 2011 DID YOU TAKE FOR VACATION TIME?

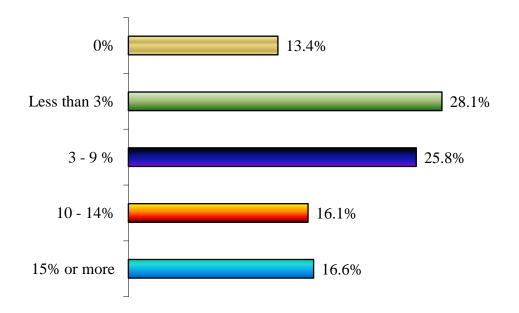


### THE PERCENTAGE OF FEES THAT WERE UNCOLLECTABLE WAS -

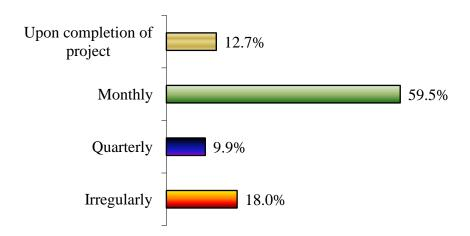
### 



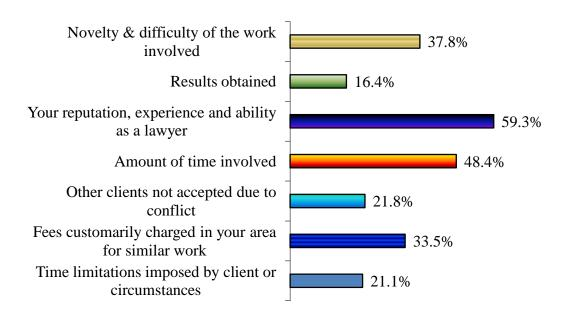
### 



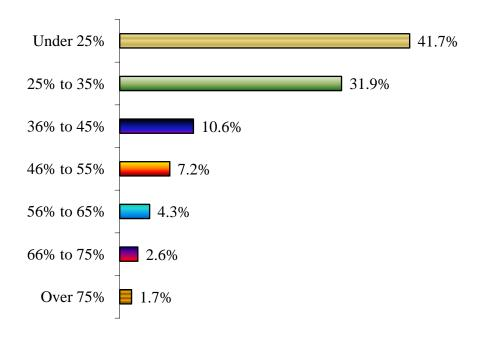
### HOW OFTEN DO YOU USUALLY BILL CLIENTS?



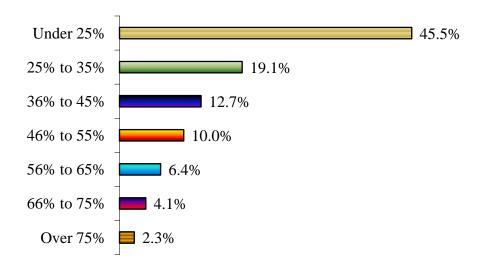
### IN DETERMINING FEES, RATE THE FOLLOWING FACTORS:



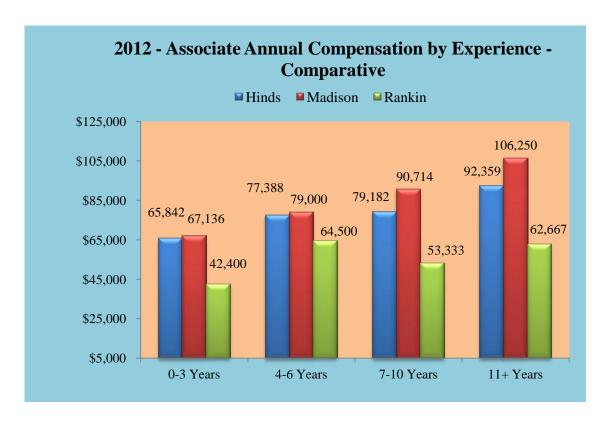
### WHAT PERCENTAGE OF YOUR GROSS INCOME IS SPENT ON NON-SALARIED OVERHEAD?

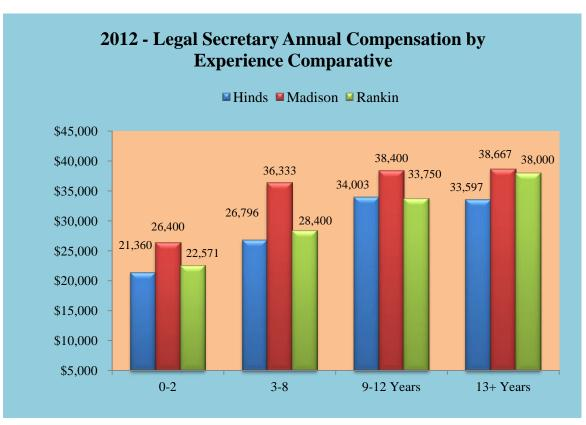


## WHAT PERCENTAGE OF YOUR GROSS INCOME IS SPENT ON PROFESSIONAL SALARIES?

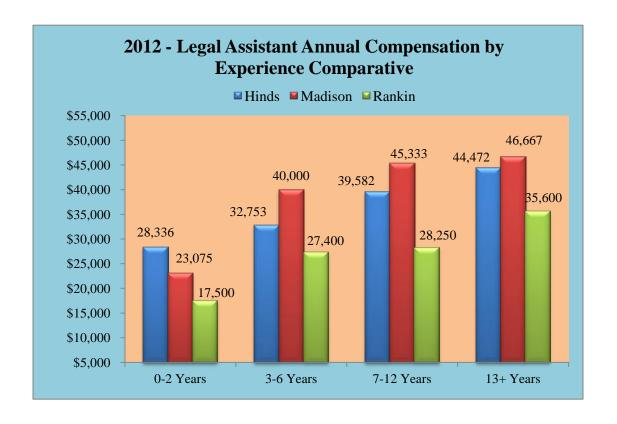


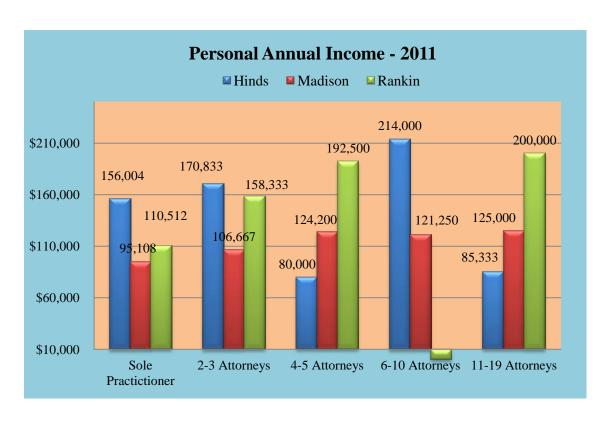
# METRO AREA (HINDS, MADISON & RANKIN)





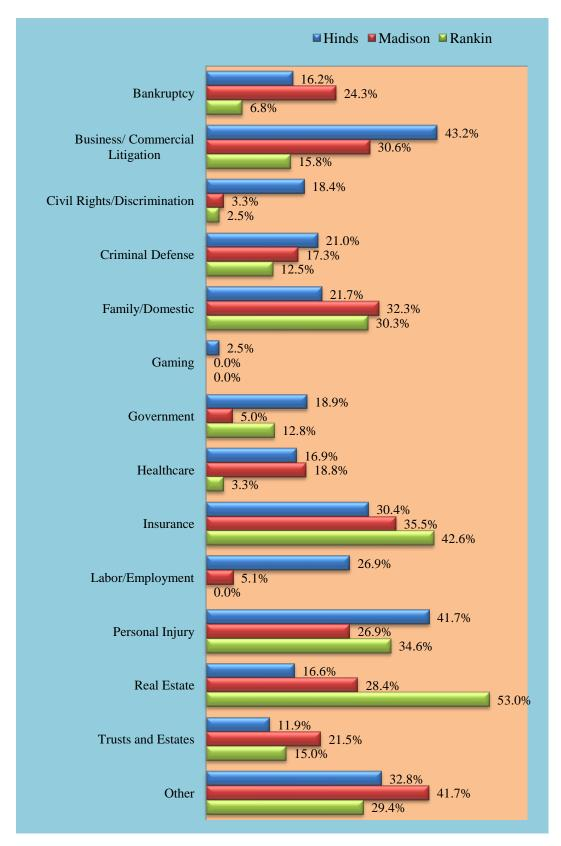
# METRO AREA (HINDS, MADISON & RANKIN) - Continued





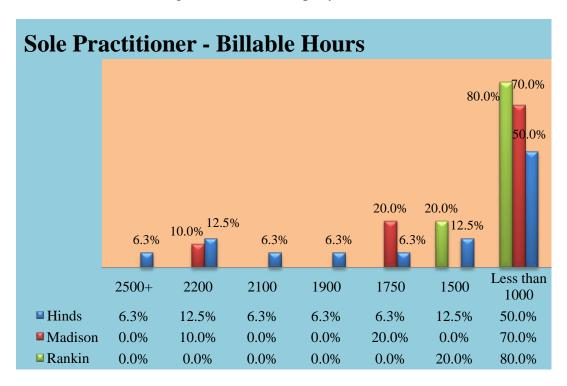
# METRO AREA (HINDS, MADISON & RANKIN) - Continued

### 2011 Percentage of gross fees by area of practice

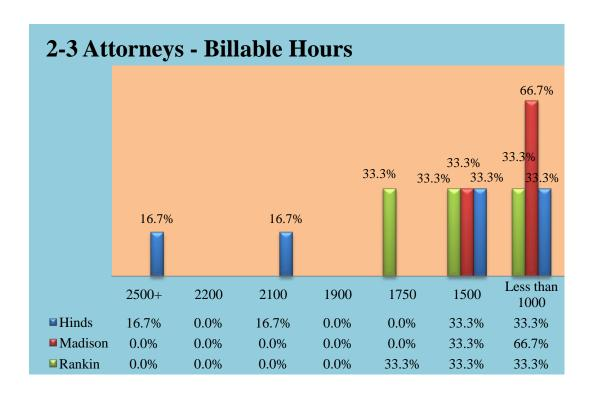


# METRO AREA (HINDS, MADISON & RANKIN) - Continued

Sole Practitioner - Average of billable hours per year

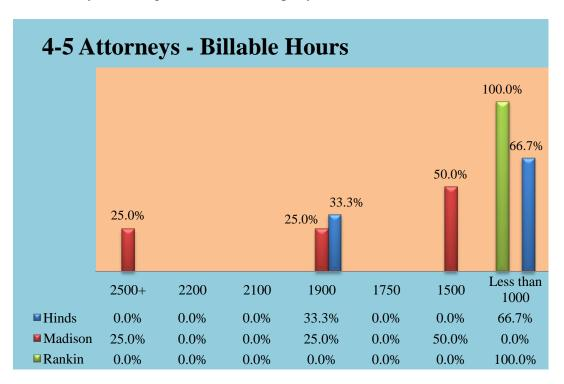


2-3 Attorneys - Average of billable hours per year



# METRO AREA (HINDS, MADISON & RANKIN) - Continued

4-5 Attorneys - Average of billable hours per year



6-10 Attorneys - Average of billable hours per year

